### State of the State: A Deep Dive into Postsecondary Data Systems through Strong Foundations 2023

Sean Baser, Senior Policy Analyst Jessica Colorado, Policy Analyst Gus Gluek, State Policy Intern

Wednesday, August 7 | 2:00 p.m. 2024 SHEEO Policy Conference Washington, DC





State Higher Education Executive Officers Association



### Agenda

- Overview and history of Strong Foundations
- Highlights from recent reports
- Dashboard demonstrations
- What's next for Strong Foundations
- Open discussion & questions



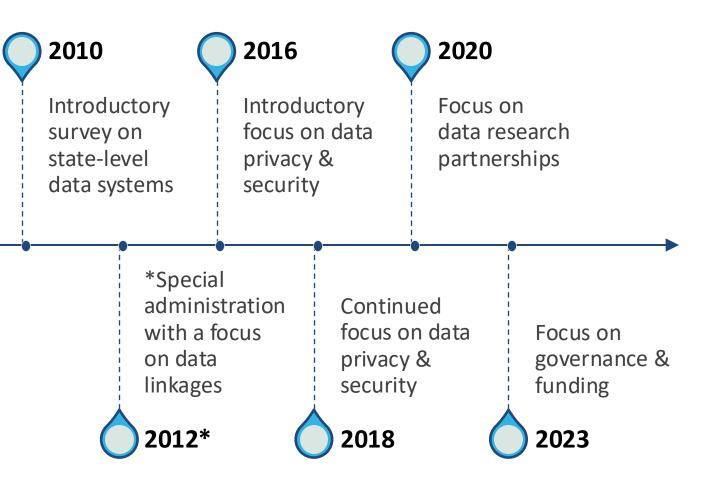
## **Overview of Strong Foundations**

- Improves insight into the collection, value, and best practices associated with state postsecondary student unit record systems (PSURSs)
- Surveys developed in partnership with an advisory board of state data and research practitioners, third-party partner organizations, and field experts
- New interactive dashboards and web content available at postsecondarydata.sheeo.org
- SHEEO received philanthropic support from the Bill & Melinda Gates Foundation to administer survey & produce report findings



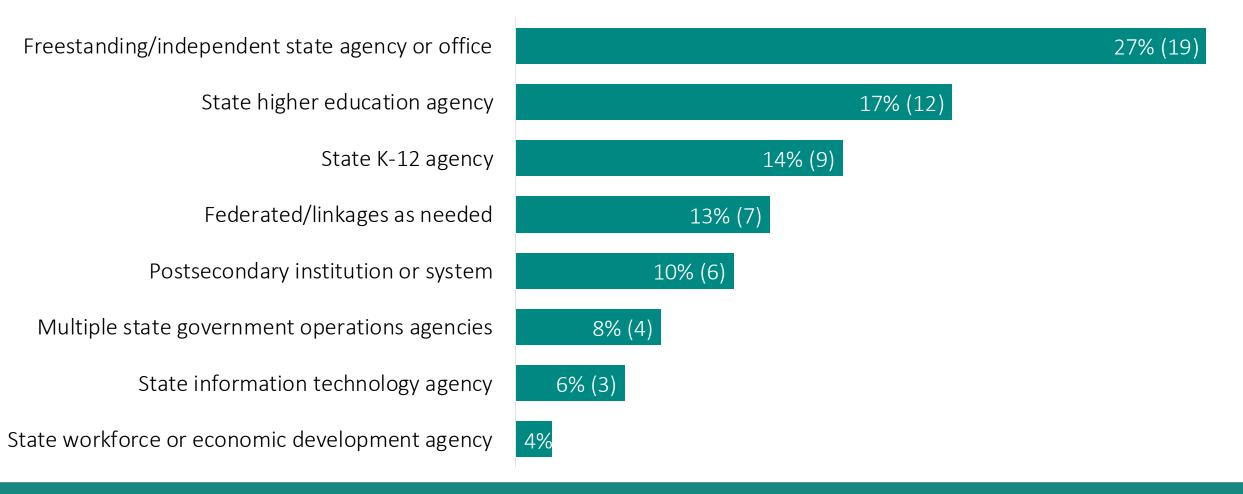
### **History of Strong Foundations**

- Since 2010, six survey administrations and growing participation
  - In 2023, we collected data from 71 postsecondary agencies from 48 states and the District of Columbia
  - Our respondents include twoyear public and four-year public (including technical college and community college system offices) and state longitudinal data systems (SLDS)



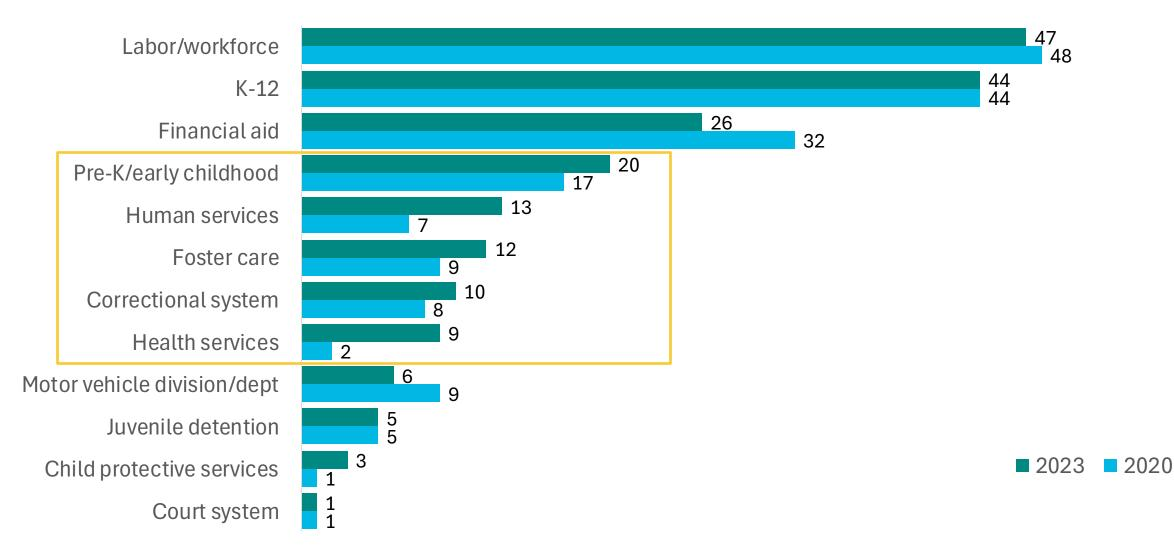


# If your agency contributes to, participates in, or uses a P20W data system, where is it housed?



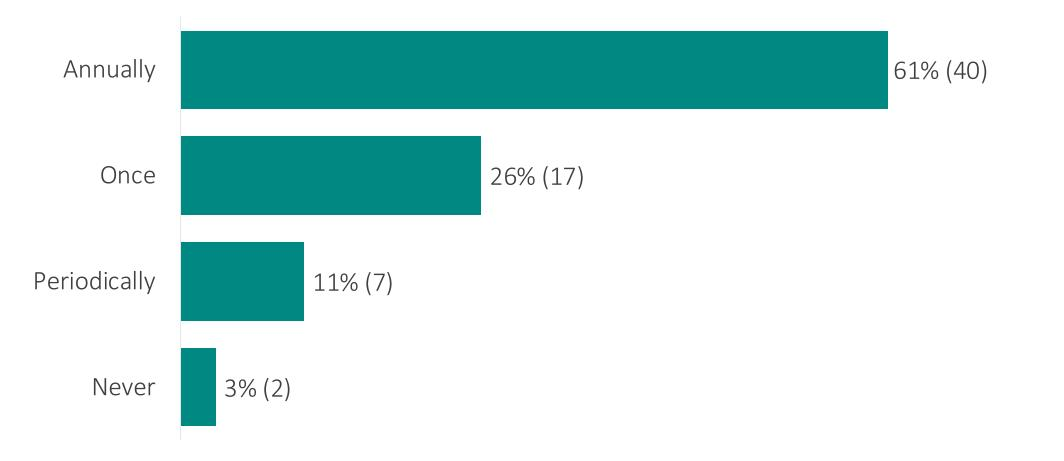


## Which state agencies' unit record systems does your agency/PSUR system currently link to?





How often do employees in your agency receive formal training for ensuring privacy, security, and confidentiality of student-level data?





### **Strong Foundations 2023: Explicating the Value of PSURSs**

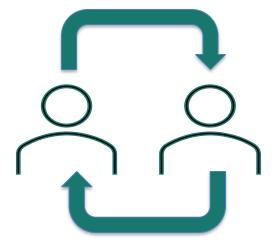
• *"Our PSURS is fundamental to understanding the state's access and attainment goals." - Texas Higher Education Coordinating Board* 

 The Pennsylvania State System of Higher Education used its PSURS system data in concert with finance data to create regional data roadshows, leading to a 15% increase in funding to support Pennsylvania higher education.



### **Practical Uses of Strong Foundations**








Understanding the Landscape

Peer Analysis Planning & Policy Advocacy



### **Dashboard demonstration**



se the filters to	No										
lters	State     Linked Agency       (All)        (All)										
State	Agency Name	Workforce	K-12	Career & Technical Education	Financial Aid	Pre-K/Early Childhood	Human Services	Foster Care	Correctional System		
Alaska	University of Alaska System										
Arkansas	Arkansas Division of Higher Education										
California	California's Cradle to Career Data System										
	University of California Office of the President										
Colorado	Colorado Department of Higher Education										
	Connectiout State Colleges &		_	_		_	_				

### postsecondarydata.sheeo.org/data



### **Strong Foundations: Data Elements Collected by PSURS Over Time**

Build a powerful data analytics portfolio with these 5 essential chart types. Get started  $\rightarrow$ 

Strong Foundations Data Elements Accessed by <u>SHEEO</u>

G ~ I &

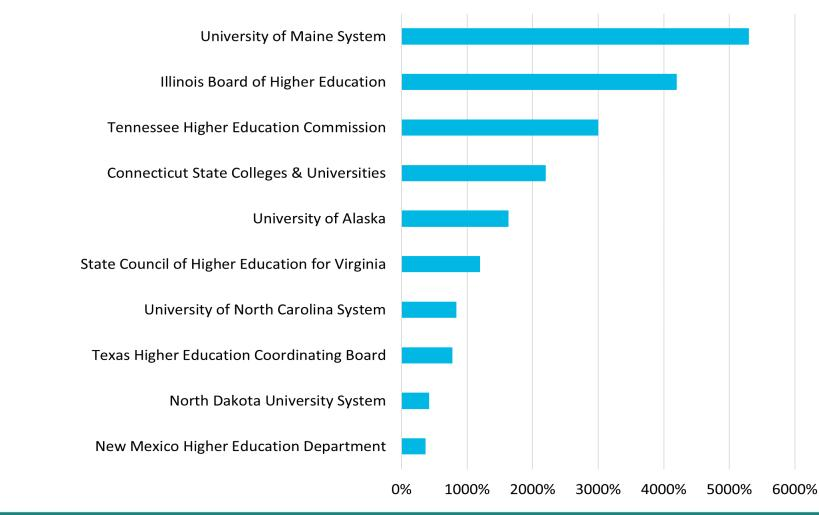
#### **Strong Foundations: Data Elements Collected by PSURSs Over Time (2010-2023)**

Use the filters to sort through data elements by state, agency, category, or element name.

Filters						
State						
(A11) •						
Agency						Basic need
(A11) •	State	Agency	Academic term	Admissions scores	Age	(e.g., food
Category (All)	Alabama	Alabama Commission on Higher Education		$\times \times \times$	× <b>•</b> × •	
Element						
(All) •				××	×××	
ValueCategory (Response Type?) (All)	Alaska	University of Alaska				
Year (All)	Arizona	Arizona State System for Information on Student Transfer (AZTransfer)	-×■00	×××00	× <b>■0</b> 0	
2010 2023	Arkansas	Arkansas Division of Higher Education		× × × × ×		
Other Dashboard Pages Data Elements Collected by Year 🂓		California Community Colleges Chancellor's Office		××■××		
SF Respondents by Year		California Cradle-to-Career Data System	-000	0000×	0000	

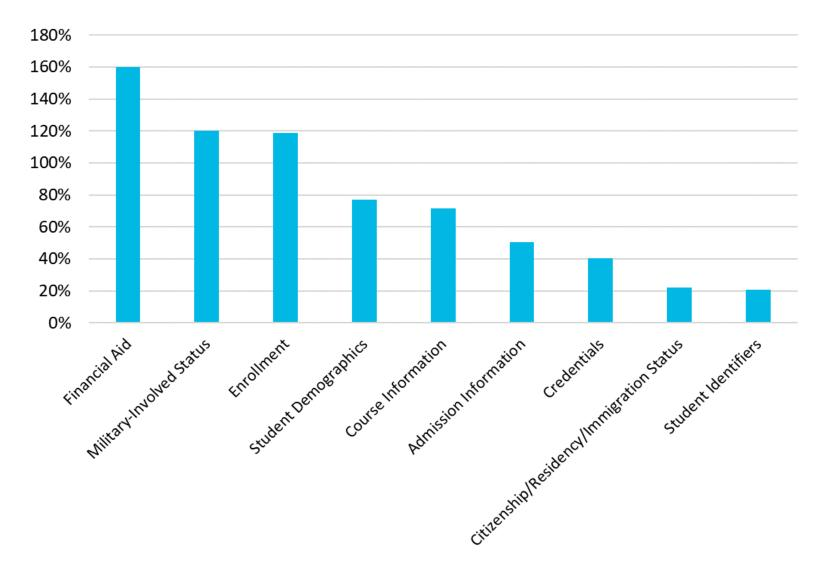


## **Takeaway 1:** What's the percentage change in the number of data elements collected by SHEEO agencies?





**Takeaway 2:** What's the percentage change in the type of data elements collected by SHEEO agencies?





### **Implications & Recommendations**









Promote Advocacy & Investment Enhance Coordination & Partnerships

Advance Data Disaggregation Strengthen Data Privacy & Standards



### What's Next?

### **Longitudinal Analysis**

- Creation of one dataset with response data from 2010
- Data will show the changes over time for questions like:
  - With which of the following agencies within your state does your agency currently link?
  - Which K-12 data elements does your agency have access to?
  - Which labor/workforce data elements does your agency have access to?





### What's Next?

### **Future Data Collection**

- Strong Foundations 2025
  - Increase the scope of the survey to understand state postsecondary data nuances in various state contexts
    - SLDS within postsecondary agencies versus free-standing SLDS
    - Data sharing agreements and MOUs impact on collection
    - Continued privacy and security measurements

...and expanded data visualizations!



### Discussion

 How is your state using state postsecondary data to improve policymaking?

• What questions about state postsecondary data systems do you still have?

## Thank you!

Sean Baser Senior Policy Analyst <u>sbaser@sheeo.org</u>

Jessica Colorado Policy Analyst jcolorado@sheeo.org

Gus Gluek State Policy Intern Igluek@sheeo.org

( here )



### Discussion

- How are you going about these PSURS data elements at your institution? How do you use the data and what do you find most effective?
- How could SHEEOs/state agencies support their institutions? What is your relationship with your SHEEO agency?